
72" x 36" x 21"

Amma takes its origin in the word "massage" as represented by two Chinese characters, AN and MO, meaning "calm through touch."



MODEL	тми	TUB
	BAMSRB00T-XX	BAMSRB00N-XX

THERMOMASSEUR (TMU) Hydro-thermo massage • Air jet system	\$7,965
Jets	54
2 heated backrests & headrests*	Included
MiaPlus® Control	Included
BU-Touch Control Application BUTOUCH	\$430
Geysair®	Included
AromaCloud®** BAROMAC	\$490
AromaFlow**** BAROMAF NEW	\$950
Illuzio Chromatherapy BCHRO6	\$925

TUB Soaker	\$4,930
AromaCloud®** BAROMAC	\$490
AromaFlow**** BAROMAF NEW	\$950
Illuzio Chromatherapy BCHRO6	\$925
WarmTouchShell® BWTS	\$1,125
DOT control	Included with therapy
2 nd WarmTouchShell® BWTS2	\$370

FEATURES				
Installation type			Drop-in & A	lcove (3 walls)
No. of bathers	* *	Inverted V		2
US gallons	50	Armrests		4
Imp. gallons	41	Grab bars (color match)		2
Raised seats	2			
STANDARD COLO	OR			
White 01 Biscuit	: 02			Included

OPTIONS (UPCHARGE APPLICABLE)		
SKIRT	MULTIFIT BSMUL-XX	SJ-1 BSJ1-XX
White 01, Biscuit 02	\$600	\$715
CLEAR ACRYLIC GRAB BARS BGBG10-XX		
With Chrome 07 or Brushed Nickel 09 inserts		\$60
TILE FLANGE (specify front or back)		
Ordered with bath (not installed) BTILEN		\$79
Factory-installed. Front BTILEF, Back BTILEB, Special installation BTILEO		\$155
WASTE & OVERFLOW	16" x 35" BOVER16-XX	INTE- GRATED BOVERIN-XX
Chrome 07	\$260	\$235
Chrome 07 White 01, Biscuit 02	\$260 \$290	\$235 \$235
White 01, Biscuit 02	\$290	\$235
White 01, Biscuit 02 Brushed Nickel 09, Polished Nickel 10	\$290 \$400	\$235 \$235
White 01, Biscuit 02 Brushed Nickel 09, Polished Nickel 10 Oil-rubbed Bronze 11	\$290 \$400 \$400	\$235 \$235 N/A
White 01, Biscuit 02 Brushed Nickel 09, Polished Nickel 10 Oil-rubbed Bronze 11 Matte Black 19, Satin Brass 18	\$290 \$400 \$400	\$235 \$235 N/A
White 01, Biscuit 02 Brushed Nickel 09, Polished Nickel 10 Oil-rubbed Bronze 11 Matte Black 19, Satin Brass 18 IF REQUIRED BY CONSTRUCTION CODE	\$290 \$400 \$400	\$235 \$235 N/A \$355



- * Independently controlled.

 **The AromaCloud® is built into the deck (factory installed).

 ***When ordered with integrated waste & overflow.

 ***When ordering an AromaFlow, an Integrated waste & overflow is mandatory (Upcharge). Specify the finish of the waste.

 With the AromaFlow, the included Grab Bars can not be installed.



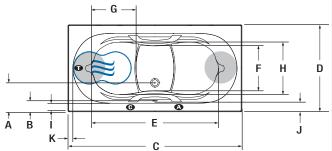


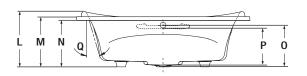


AMMA 7236

INSTALLATION

(A) When tile flange is added, the AromaCloud® will automatically be installed on the opposite side of the flange.





LETTER	DESCRIPTION	MEASURE
Α	Outside edge to center drain	12"
В	Outside edge to overflow	4 1/4"
С	Total length	72"
D	Total width	36"
E	Bathing well length	52 1/2"
F	Bathing well width at center zone	18 3/4"
G	Raised seat length	18 1/2"
н	Raised seat width	21 3/4"
ı	Deck width (narrowest point)	3 1/8"
J	Deck width (widest point)	4"
K	Deck width at backrest end end	2"
L	Total height to headrest	23 1/8"
М	Height from bottom of bath to top deck	21"
N	Height from bottom of bath to bottom of deck	19 1/2"
0	Height from bottom of drain to center of overflow	17"
P	Maximum water level (Waste & overflow 16" x 35") Maximum water level (Integrated waste & overflow) Maximum water level with AromaFlow	15 1/4" 16 1/4" 15 5/8"
Q	Slope of backrests	17°

⚠ AromaCloud® position

Control position when factory-installed (Mia® or DOT)

Turbine position (TMU)

Indicates heated backrest (TMU)

Indicates WarmTouchShell® position (TUB)

TECHNICAL SPECIFICATIONS			
Hot water supply required	The hot water supply should be 70% or more of the bath's total water capacity.	Approx. shipping weight	158 lb
supply required	Access to the pump must be at least 18" x 22". Standard connection is two (2) dedicated breakers: One is 20A, 120 V, 60 Hz, and the other 15A, 120 V, 60 Hz, dedicated lines with a GFCI. Air vent necessary: 2" x 4" minimum.	Turbine power	550 W
Turbine breakers: Air vent ne		Air heater	600 W
		WARRANTY	
Others It must be connected to to Optional tile flange (specification)	 The Geysair® is located on the same side as the heated backrest. It must NOT be relocated. It must be connected to the hot water supply and be accessible (provide access). 	Controls-LED-Geysair*	5 years
	 Optional tile flange (specify front or back). The water level will vary when an AromaFlow is installed. 	Bath & turbine*	20 years
Our products must be installed by certified professionals only and according to our Owner's Manual as well as federal, provincial/state and local building codes and regulations (www.bainultra.com/dealers/dealer-documentation-and-catalog).		* Some restrictions apply www.bainultra.co	om/warranty

The specifications shown indicate the outer edge dimension and the inside bathing capacity dimension measured at air jets' height. The manufacturer accepts a 1/4" [0.64 cm] variance. There are variations on each product and specifications are subject to change as we improve upon our product as required. The dimensions needed for site preparation and structure building will differ. BainUltra® assumes no responsibility for preparatory work done prior to the product being on site.